

## 島根大学学術情報リポジトリ **Shimane University Web Archives of kNowledge**

Title

Persistence of a highly monoandrous mating system despite an extremely male-biased operational sex ratio in the firefly squid Watasenia scintillans

Author(s)

Md. Nur E. Alam & Noritaka Hirohashi

Journal

Marine Biology, 170, 52 (2023)

Published

29 March 2023

URL

https://doi.org/10.1007/s00227-023-04204-5

この論文は出版社版でありません。 引用の際には出版社版をご確認のうえご利用ください。

## **Query Details**

Back to Main Page

1. Author names: Please confirm if the author names are presented accurately and in the correct sequence (given name, middle name/initial, family name). Author 1 Given name: [Md. Nur E.] Last name [Alam]. Also, kindly confirm the details in the metadata are correct.

ok

 $2.\ Please\ check\ and\ confirm\ that\ the\ authors\ and\ their\ respective\ affiliations\ have\ been\ correctly\ identified\ and\ amend\ if\ necessary.$ 

ok

3. Please confirm the section headings are correctly identified.

ok

4. Reference: Reference (Tumulty et al. 2014, Marian 2012) was mentioned in the manuscript; however, this was not included in the reference list. As a rule, all mentioned references should be present in the reference list. Please provide the reference details to be inserted in the reference list.

The following references to be insrted, sorry for inconvenience.

Tumulty J, Morales V, Summers K (2014) The biparental care hypothesis for the evolution of monogamy: experimental evidence in an amphibian. Behav Ecol 25: 262–270 doi.org/10.1093/beheco/art116

Marian JEAR (2012) A model to explain spermatophore implantation in cephalopods (Mollusca: Cephalopoda) and a discussion on its evolutionary origins and significance. Biol J Linn Soc 105: 711–726 doi.org/10.1111/j.1095-8312.2011.01832.x

## Original paper

# Persistence of a highly monoandrous mating system despite an extremely male-biased operational sex ratio in the firefly squid *Watasenia scintillans*

Springer Nature or its licensor (e.g. a society or other partner) holds exclusive rights to this article under a publishing agreement with the author(s) or other rightsholder(s); author self-archiving of the accepted manuscript version of this article is solely governed by the terms of such publishing agreement and applicable law.

Md. Nur E. Alam

Affiliationids: Aff1

Noritaka Hirohashi ™

Email: hirohashinoritaka@icloud.com

Affiliationids: Aff1, Correspondingaffiliationid: Aff1

Aff1 Graduate School of Natural Science and Technology, Shimane University, Matsue, Japan

Received: 5 November 2022 / Accepted: 16 March 2023

© Springer Nature

#### **Abstract**

Unlike most cephalopods, the firefly squid *Watasenia scintillans* is highly monoandrous. We investigated this unusual phenomenon by considering the rare occurrence of polyandrous mating and the AQ1 extremely male-biased operational sex ratio (OSR) at the beginning of the mating season. Theoretically, male-biased OSR can intensify competition for mates, leading to increased polyandry. We estimated OSR (male/female) as 32.7 and 9.1 at the beginning and end of the mating period, respectively. Next, we estimated the rate of polyandry in a population on a weekly basis, based on our new finding that the rate of polyandry can be estimated stochastically from the total number of spermatangia attached to one of the two seminal receptacles within a female. We found that the female squid sustains their highly monoandrous mating regime despite the fact that the OSR is extremely male-biased. Furthermore, there were no significant changes in the polyandry rate during the reproductive season. These results suggest that the squid mating system was not AQ2 influenced by seasonal changes in OSR. Here, we discuss the evolutionary mechanism of how monoandry persists in this species.

#### Keywords

Deep-sea squid Monogamy Polyandry Operational sex ratio

Responsible Editor: H.J. Hoving.

## **Supplementary Information**

The online version contains supplementary material available at <a href="https://doi.org/10.1007/s00227-023-04204-5">https://doi.org/10.1007/s00227-023-04204-5</a>.

## Introduction

Broadly, the points at which females choose males as mating partners, referred to as AQ3 female choice, call special attention to evolutionary biologists (Emlen and Oring 1977; Eberhard 1996; Rosenthal and Ryan 2022). However, how females decide the number of males to mate, especially single or multiple males, remains largely unknown (Jennions and Petrie 2000; Kvarnemo 2018). In theory, mate number is disproportionally correlated with offspring number in females (Bateman 1948); however, polyandry (female mating with multiple males) is prevalent in diverse taxa (Taylor et al. 2014) owning to direct and indirect AQ4 benefits gained from multiple mates (Reynolds 1996; Arnqvist and Nilsson 2000; Firman 2011; Matsumura et al. 2021). It is generally considered that the mode of reproduction, either monoandry (female mating with a male) or polyandry, is attributed to each species as a fixed trait (Whiteman and Cote 2004; Hughes et al. 2008; Davies and Gardner 2018; Young et al. 2019). However, monoandry (or monogamy) is considered to have been adopted to maximize reproductive success for one or both sexes as the consequences of biparental care (Tumulty et al. 2014) and severe constraints on the accessibility and availability of reproductive or environmental resources (Komers and Brotherton 1997; Stockley 1997). Therefore, it is often observed that the choice of reproductive mode is determined conditionally by environmental, intrasexual, or intersexual contexts, and hence, differently in populations (Uller and Olsson 2008; Brown et al. 2010).

In this case, the operational sex ratio (OSR), the ratio of males to females who are ready to mate at any one time (Emlen and Oring 1977), may influence the reproductive mode decision in a given population (Arnqvist and Nilsson 2000; Kokko and Jennions 2008; Janicke and Morrow 2018), but see Head et al. 2008; Plesnar-Bielak et al. 2020). If the OSR skews toward one sex, the intensity of competition for mates increases (Trivers 1972), but see (Klug et al. 2010), resulting in altered mating behaviors, such as either an increase or decrease in competitive aggression, courtship, pre- or postcopulatory mate guard, and frequency or duration of copulation (Kvarnemo and Ahnesjo 1996; Weir et al. 2011). We assumed that in species without aggression, courtship, mate guarding and parental care, a possible behavioral change that may occur in response to increased male-biased OSR is a higher frequency of copulation with higher levels of polyandry (Lode et al. 2004; Naud et al. 2004). In this regard, the firefly squid Watasenia scintillans offers a model system suitable for testing this hypothesis because (1) they are semelparous and unlikely to engage courtship and mate guarding due to a considerable length of time gap between copulation and spawning (Hayashi 1995); (2) females are approximately 5% polyandrous (Sato et al. 2020), allowing us to detect any small increase in the rate of polyandry; (3) adult sex ratio changes greatly from male-biased to female-biased (Sato et al. 2020), hence OSR may also change accordingly, during the mating season in the wild; and (4) the level of polyandry can be estimated at a large population scale with a newly developed anatomical method (described in the present study). In addition to this question concerning the possible impact of OSR on monoandry-polyandry decisions, we are intrigued by the highly monoandrous reproductive mode in W. scintillans, because most cephalopods are thought to adopt a polyandrous mating strategy, as suggested by field observations and paternity tests with DNA fingerprinting (Hanlon et al. 1997; Naud et al. 2004, 2016; Iwata et al. 2005; Sato et al. 2014). In the wild population, males mature in advance and await females' receptivity to mate. Most females copulate once at sexually premature stage during the short mating period of ~3 weeks and store male-delivered sperm sacs (spermatangia) for the rest of their life for no longer than 3 months (Sato et al. 2020). Microsatellite DNA-based paternity analysis revealed behavioral monogamy (all sperm sacs stored in the female were transferred by a single male), and as the consequence, genetic monoandry (all eggs in the same clutch, though investigated with limited sample size, were fathered by a single male) (Sato et al. 2020). From these data, we speculated two possibilities: (1) polyandry is an alternative common strategy that occurs if certain conditions are met, or (2) polyandry occurs as a consequence of unusual coincidences or pathological actions. However, microsatellite DNA analysis requires considerable effort and, therefore,

limits large-quantity analyses, such as population dynamics, which hinders the feasibility to address these queries. Nevertheless, it is of great interest to investigate whether the rate of polyandry in a population can change in response to seasonal dynamics of the OSR.

In firefly squid, the adult sex ratio changes drastically from male-biased to female-biased as the mating season progresses (Sato et al. 2020). Accordingly, at the beginning of the mating season, the OSR is strongly male-biased (males are fully mature while females just begin sexual maturation, (Sato et al. 2020)), and thereafter becomes strongly female-biased because of the massive disappearance of males (presumably by early death). Thus, we assume that male-male competition for mate would be much stronger at the beginning of the mating season than in the later season. If copulation is largely under male control, that is, if mate choice by female is inefficiently operated, the rate of polyandry should be much higher in the early season. Conversely, if the rate of polyandry remains constant at lower levels throughout the season, observing polyandry may be accounted for as accidental and physiologically irrelevant, and the squid sustains a highly monoandrous mating regime with an unknown mechanism by which remating is severely prohibited.

## Materials and methods

### **Specimen collection**

The squid specimens (*W. scintillans*) were purchased from the local fisheries during the fishery season (Jan-May) between 2015 and 2022. Generally, the fisheries catch the squids by using bottom trawls towed near the Oki islands (Shimane prefecture, Japan) and Sakaiminato-port off (Tottori prefecture, Japan), and transported them as dead specimens in ice-cold containers to the marketplaces on the day of fishing. The fresh specimens were kept frozen ( $-20^{\circ}$ C) until use. The data collected in 2019 and 2020 were used for the analysis of OSR with a total of 51 sampling days and at least 50 individuals were investigated for basic measurements (sex, mantle length, body weight, testis mass, gonadosomatic index and ovary weight) at each day. Relative ovary weight (OSI) was calculated as  $100 \times (\text{ovary weight}) \times (\text{body weight})^{-1}$ .

## Genotyping of female-storing spermatangia using microsatellite DNA markers

Genotyping was carried out as described previously (Sato et al. 2020). We first quantified the number of spermatangia on each seminal receptacle, and the females were grouped according to these numbers. In particular, because females with more than 10 spermatangia are rare, we always analyzed their genotypes. And genotyping was always carried out with the spermatangia collected from only one site of female nuchal pockets (by choosing the pocket with the higher number of spermatangia). In females with 7–9 spermatangia per site, we picked at least 20 females randomly.

Spermatangia were retrieved from the seminal receptacle of mated females. They were placed into a 70% ethanol-filled Petri dish in which they were separated into each spermatangium with fine forceps. Number of spermatangium stored at each location was counted. Each spermatangium was lysed in 50  $\mu$ l of 50  $\mu$ g/ml Proteinase K-containing CTAB (100 mM Tris–Cl pH 8.0, 1.4 M NaCl, 20 mM ethylenediaminetetraacetic acid, 2% cetyltrimethylammonium bromide) for 4 h at 52 oC in a 1.5-ml test tube with continuous agitation followed by centrifugation at 14,000 rpm for 10 min at 4 °C. The supernatant was transferred to a fresh tube, followed by genomic DNA extraction with standard phenol/chloroform protocol. Genomic DNA (gDNA) was precipitated using 0.3 M sodium acetate (pH 5.2) and 70% ethanol, washed with 70% ethanol following air-drying, and dissolved in 40  $\mu$ l milli-Q water. Agarose-gel electrophoresis was done with 0.8% agarose gel for the quantification of gDNA. Genotyping was carried out with microsatellite markers as previously reported (Sato et al. 2020) with some modification. Briefly, polymerase chain reaction (PCR) was carried out using KAPA2G Robust PCR Kit (NIPPON Genetics) with 0.2  $\mu$ M primers with FAM, Hex, Cy3, and PET-tagged sense oligonucleotides and 100–300 ng gDNA. The PCR condition was 95 °C for 3 min, 30 cycles of 95 oC for 15 s, 60 oC for 15 s and 72 oC for15 sec, followed by 72 oC for 5 min. The fragment length analysis was done using ABI PRISM 3130xl genetic Analyzer with GeneScan<sup>TM</sup>600 LIZ dye size standards. OSIRIS-2.15.1 (National Institute of Health, USA) was used to analyze the peaks obtained.

## Calculation of operational sex ratio

Initially, OSR was calculated as the ratio of mature males to females that are ready to mate in a given population. Because all male individuals possess spermatophores in their storage organs at least one week before the onset of the mating period (Supplemental Fig. 1) until their complete disappearance, we regarded them as fully mature and always ready to mate throughout the mating period. In contrast, females had poorly developed ovaries (Supplemental Fig. 1), and the proportion of virgin females gradually declined to zero over the next three weeks. Because mature males and females with or without stored spermatangia cohabitate during this period (as being caught in the same net), we regarded the virgin females as "not being ready to mate". Therefore, a daily increase in the percentage of non-virgin females represents a substantial increase in the number of females that became ready to mate in the last 24 h.

OSR was measured empirically as the number of males and females prepared to mate (Kvarnemo and Ahnesjo 1996), considering two separated scenarios for female mating regime: polyandry and monoandry. In the polyandry regime, the reproductive status of female individuals was considered to shift from "not being ready to mate" to "being ready to mate" at one time in the reproductive season. In the monoandry regime, the reproductive status of "being ready to mate" was considered to terminate by the first mating, resulting in the status of "not being ready to mate" until the end of the reproductive season. The virgin females collected during the estimated mating period (February 4–March 4) were regarded as "not being ready to mate" because they did not mate despite being together with mature males. Given these conditions, temporal (daily) OSRs during the mating period were calculated as follows:

#### Polyandry regimented OSR

= the mean number of males collected today/the mean number of non - virgin females collected today

#### Monoandry regimented OSR

2

= the mean number of males collected today / the mean number of non - virgin females collected today - the mean number of non - virgin females collected yesterday

The daily increase in the proportion of non-virgin females represents the transition rate from "not being ready to mate" to "being ready to mate". This transition was fitted to a linear regression equation, allowing us to estimate the average transition rate as 3.73%/day in the female population. In addition, the linear decline in the male population during the mating period allowed us to simplify the OSR calculations. Using linear regression equations, we calculated the OSRs.

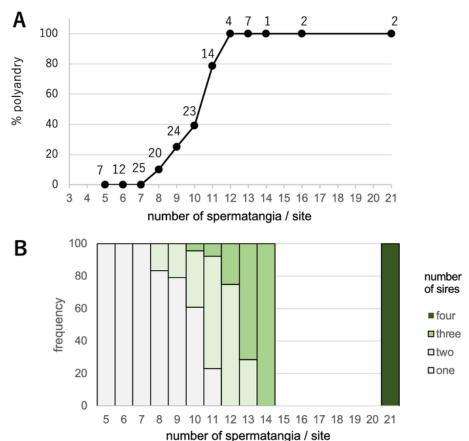
## **Results**

A correlation between rate of polyandry and the number of spermatangia attached to female

Previously, we found that one exceptional female with extra-large numbers of spermatangia (12 on the left and 13 on the right) was polyandrous, whereas most monoandrous females had an average of 6 spermatangia at each seminal receptacle (SR) (Sato et al. 2020). Hence, we wondered whether the number of attached spermatangia on the female SR may have implications for female multiple mating. Thus, we genotyped every spermatangium in half of a pair of SRs from 141 females. We found that females with  $\geq 12$  spermatangia on either one of the two SRs within a female were all polyandrous, whereas those with  $\leq 7$  spermatangia were exclusively monandrous (Fig. 1A). The rate of polyandry increased with an increasing number of spermatangia in females storing between 8 and 11 spermatangia (Fig. 1A). In females with  $\geq 8$  spermatangia in the SR, the larger the spermatangium number, the more the sire number (Fig. 1B). These results suggest that the probability of polyandrous mating can be estimated based on the number of attached spermatangia.

Fig. 1

Spermatangium number correlates with the level of polyandry. A Correlation between the percentage of polyandry and number of spermatangia attached to the seminal receptacle (# spermatangia/site). For each female, we genotyped all spermatangia attached to one of the seminal receptacles, specifically the one containing the higher number of spermatangia. The number of females analyzed was labelled in each plot. B Frequencies of females with different numbers of sires are shown as a function of the number of spermatangia per site



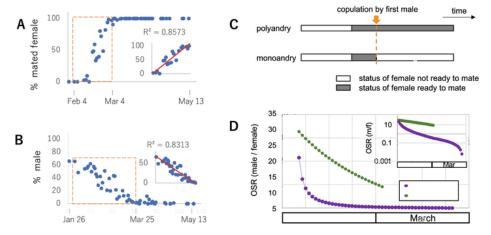
#### Estimation of operational sex ratio during the mating period

We estimated the rate of increase in mated females in a population and found that when the mating period was narrowed by trimming the ambiguous starting and ending points of the mating period (Fig.  $\frac{1}{2}$ A;  $\frac{1}{2}$ A;

#### Fig. 2

Estimation of operational sex ratio in polyandrous and monoandrous mating regimes. A B Seasonal changes in the percentage of non-virgin females (A) and males (B) are shown with extracted data points (dashed red boxes) for approximate linearization (insets). The data collected in 2019–2022 were combined in the same plots. C Schematic diagram showing transitions of female status under

polyandrous and monoandrous mating regimes. In polyandrous mating regime, females gain their receptivity to mate at a certain growth point where female status changes irreversibly from "not being ready to mate" (*open box*) to "being ready to mate" (*grey box*). In monoandrous mating regime, females reverse their status from "being ready to mate" (*grey box*) to "not being ready to mate" (*open box*) when they mate once (*broken orange line with arrow*). D, Daily changes in OSR calculated using the method in accordance with either polyandrous (*purple plots*) or monoandrous (*green plots*) mating regimes. The *inset* represents the semilogarithmic scale



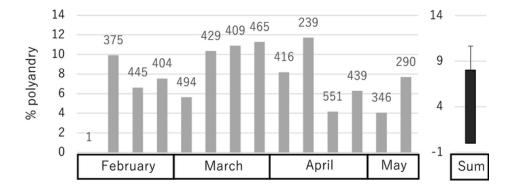
Next, we considered their strict monoandrous mating system and tested on an alternative model where females do not engage remating activities after making a copulation with first male, therefore they are regarded to have lost their receptivity to second male's copulation and thus becoming "not ready to mate" (Fig, 1A; green box). In this scenario, although the male-biased OSR significantly decreased (from 32.7 to 9.1 during the mating period), it remained substantially at high levels (Fig. 1D; green plots).

## Estimation of the rate of polyandry during the reproductive season

From these results, we formulated the equation using the spermatangium number-related probability of polyandry. Based on this equation, we estimated the percentage of polyandry of individuals that were caught in the same week of the year using a total of 5,303 females obtained in 2015–2022 (Fig.  $\boxed{3}$ ). On a weekly average, the rate of polyandry ranged between 4.06 and 11.72% without any consistent trend of changing patterns throughout the reproductive season (from February to May). The overall rate of polyandry of this species was estimated to be  $8.03 \pm 2.63\%$ .

Fig. 3

Seasonal dynamics of polyandry in *W. scintillans*. According to the results shown in Fig. 1A, we estimated the percentage polyandry of mated female populations on a weekly basis throughout the entire fishery season. The sample size is shown in each bar. Overall % polyandry (mean ± SEM) is shown on the right (*Sum*)



## **Discussion**

In sexually reproducing organisms, it has been well documented that females often mate with multiple males (polyandry). Polyandry is also prevalent in cephalopods, with very few exceptions (Nigmatullin et al. 1995; Sato et al. 2020; Murai et al. 2021). One exception is the deep-sea squid *W. scintillans* (Sato et al. 2020). Our previous analyses with microsatellite DNAs and large-scale, season-wide anatomical investigations estimated that polyandry occurs in only  $\sim 5\%$  of this species (Sato et al. 2020). Because the mating period is assumed to be as short as 3–4 weeks (in February) and males disappear from the fishery grounds after this period, the time constraint for available mate search may be a possible factor affecting remating frequency and motivation. In addition, the relative testis weight of males, the proxy for male promiscuity, is extremely small (Sato et al. 2020), and each male stores only  $\sim 30$  spermatophores on average, suggesting that males' low fecundity may also deter from multiple copulations. Furthermore, females store male-delivered spermatangia with approximately six on average at each pair of seminal receptacles ( $\sim 12$  spermatophores/female) and are capable of long-term sperm storage until the end of the reproductive season. All these situations are

likely to favor a monogamous mating strategy; however, the evolutionary mechanism by which monogamy has been adopted in this species remains unknown.

It has been thought that monogamy evolves if intrinsic mechanisms as well as environmental conditions constrain the pursuit of a second mate (Manning 1962; Wedell 2005; Guevara-Fiore et al. 2009; Ruther et al. 2010; Xochipiltecatl et al. 2021). In the case of firefly squid, mature males that are ready to mate cohabit with females, suggesting that mating decisions depend primarily on females' receptivity to mate. If so, we assumed that the operational sex ratio (OSR) may be skewed toward males at the beginning of the mating period. It has been reported that one sex-biased OSR may affect many aspects of male mating behaviors, including remating frequency (Pitnick 1993; Markow 2002). Thus, we attempted to measure the exact values of OSR in two separated scenarios; the "polyandrous mating regime" in which females, once mated, continue their receptive status and are continuously ready to mate afterwards, and the "monoandrous mating regime" in which females lose their receptivity to mate once they copulate with a first male. We calculated the OSR according to each scenario and found that the OSR is extremely male-biased in the beginning (in the polyandrous mating regime) or throughout (in the monoandrous mating regime) the mating period (Fig. 1D). We regarded the second scenario of "monoandrous mating regime" to be suitable for this species based on our previous finding that ~ 95% females were behaviorally monoandrous at mating (Sato et al. 2020). In this scenario, the OSR decreased ~fourfold in the 4-weeks mating period, raising the question of whether this robust change in OSR may affect the propensity to monoandry.

To address this question, we took a new approach to make a precise estimation of population-scale polyandry and its seasonal changes. Previously, we genotyped 272 spermatangia from 19 females using four microsatellite loci (Sato et al. 2020). However, using this approach, it was difficult to determine the population dynamics of polyandry. Therefore, we combined genotyping and morphological analysis based on our new finding that there is a correlation between the number of attached spermatangia and the probability of multiple mating (Fig. 2A). This new approach allowed us to incorporate a large sample size, collected over the last eight years, into the mathematical analysis for polyandry estimation. Consistent with our previous report, the rate of polyandry was extremely low throughout the reproductive season. On weekly based statistics, the rate of polyandry fluctuates from 4.06 to 11.72% (Fig. 2A), which lacks the consistent trends in changing patterns over time. We assume that the rate of polyandry may depend on the precise locality of fishing points in the same fishing field because we occasionally encountered differences in sex ratios in different fishery transports (fishing points) on the same day. Nevertheless, our current data suggest that females persist in monoandrous mating system despite there is a significant change in OSR.

When considering a paradoxical hypothesis, where females tolerate copulations in accordance with concurrently changing OSR in the mating field, they would suffer from extremely frequent copulation opportunities, leading to excessive copulation-associated risks such as predation, infection, and injury (Marian 2012). Consequently, we assume that extremely male-biased OSR conditions do not allow chaste females to remate in favor of a cost–benefit trade-off. In this context, the rare occurrence of polyandrous mating in this species poses a fascinating question regarding the evolution and maintenance of squid mating systems.

In this study, we attempted time-resolved estimations of OSR dynamics by considering the polyandry and monoandry mating regimes as "time-in" and time-out" periods, respectively (Clutton-Brock and Parker 1992). As a result, we found two different decline curves (gradual and exponential) with time in the theoretical disciplines of extremely opposite and fixed mating regimes (Fig. 2C, 2D). These simulations would be of great interest when considering how the temporal OSR dynamics, which also occurs in many other animals, affects the degree of polyandry.

Because no apparent differences in morphology or maturation status were observed between virgin and mated females in a population collected on the same day. (Supplemental Fig. 2), future studies should identify mating signals, such as bioluminescent mating calls (Seidou et al. 1990; Kubodera et al. 2007; Burford and Robison 2020), that can transmit female's receptivity to their mates.

### Publisher's Note

Springer Nature remains neutral with regard to jurisdictional claims in published maps and institutional affiliations.

#### Acknowledgements

We thank Dr. Osamu Inamura, Mr. Satoshi Kusama and other members of Uozu aquarium for useful information about *W. scintillans*. We thank anonymous reviewers for their comments. This study was supported by Kakenhi (#21K06333 to N.H.) and the faculty of Life and Environmental Sciences in Shimane Univ. (N.H. and M.N.E.A.)

## Author contributions

MNEA performed experiments, analyzed data and wrote the manuscript. NH designed experiments, analyzed data and edited the manuscript.

#### **Funding**

Japan Society for the Promotion of Science, #21K06333, Noritaka Hirohashi.

#### Data availability

The datasets generated during and/or analyzed during the current study are available from the corresponding author on reasonable request.

#### **Declarations**

**Conflict of interest** The authors have no relevant financial or non-financial interests to disclose.

Ethical approval No specific ethical approval was necessary for this study.

## **Supplementary Information**

Below is the link to the electronic supplementary material.

Supplementary file1 (DOCX 259 KB)

#### References

Arnqvist G, Nilsson T (2000) The evolution of polyandry: multiple mating and female fitness in insects. Anim Behav 60:145–164. https://doi.org/10.1006/anbe.2000.1446

Bateman AJ (1948) Intra-sexual selection in drosophila. Heredity (edinb) 2:349-368. https://doi.org/10.1038/hdy.1948.21

Brown JL, Morales V, Summers K (2010) A key ecological trait drove the evolution of biparental care and monogamy in an amphi bian. Am Nat 175:436–446. https://doi.org/10.1086/650727

Burford BP, Robison BH (2020) Bioluminescent backlighting illuminates the complex visual signals of a social squid in the deep s ea. Proc Natl Acad Sci U S A 117:8524–8531. <a href="https://doi.org/10.1073/pnas.1920875117">https://doi.org/10.1073/pnas.1920875117</a>

Clutton-Brock TH, Parker GA (1992) Potential reproductive rates and the operation of sexual selection. Q Rev Biol 67:437-456

Davies NG, Gardner A (2018) Monogamy promotes altruistic sterility in insect societies. R Soc Open Sci 5:172190. <a href="https://doi.org/10.1098/rsos.172190">https://doi.org/10.1098/rsos.172190</a>

Eberhard WG (1996) Female control: sexual selection by cryptic female choice. Princeton University Press, New Jersey

Emlen ST, Oring LW (1977) Ecology, sexual selection, and the evolution of mating systems. Science 197:215–223. <a href="https://doi.org/10.1126/science.327542">https://doi.org/10.1126/science.327542</a>

Firman RC (2011) Polyandrous females benefit by producing sons that achieve high reproductive success in a competitive environ ment. Proc Biol Sci 278:2823–2831. <a href="https://doi.org/10.1098/rspb.2010.2791">https://doi.org/10.1098/rspb.2010.2791</a>

Guevara-Fiore P, Skinner A, Watt PJ (2009) Do male guppies distinguish virgin females from recently mated ones? Anim Behav 7 7:425–431. https://doi.org/10.1016/j.anbehav.2008.10.018

Hanlon RT, Maxwell MR, Shashar N (1997) Behavioral dynamics that would lead to multiple paternity within egg capsules of the squid Loligo pealei. Biol Bull 193:212–214. https://doi.org/10.1086/BBLv193n2p212

Hayashi S (1995) Fishery biological studies of firefly squid, Watasenia scintillans, (Berry) Toyama Bay. Bull Toyama Pref Fish Re s Inst. 7:1–128

Head ML, Lindholm AK, Brooks R (2008) Operational sex ratio and density do not affect directional selection on male sexual orn aments and behavior. Evolution 62:135–144. https://doi.org/10.1111/j.1558-5646.2007.00277.x

Hughes WO, Oldroyd BP, Beekman M, Ratnieks FL (2008) Ancestral monogamy shows kin selection is key to the evolution of eu sociality. Science 320:1213–1216. https://doi.org/10.1126/science.1156108

Iwata Y, Munehara H, Sakurai Y (2005) Dependence of paternity rates on alternative reproductive behaviors in the squid Loligo bl eekeri. Mar Ecol Prog Ser 298:219–228

Janicke T, Morrow EH (2018) Operational sex ratio predicts the opportunity and direction of sexual selection across animals. Ecol Lett 21:384–391. https://doi.org/10.1111/ele.12907

Jennions MD, Petrie M (2000) Why do females mate multiply? A review of the genetic benefits. Biol Rev Camb Philos Soc 75:21 –64. https://doi.org/10.1017/s0006323199005423

Klug H, Heuschele J, Jennions MD, Kokko H (2010) The mismeasurement of sexual selection. J Evol Biol 23:447–462. <a href="https://doi.org/10.1111/j.1420-9101.2009.01921.x">https://doi.org/10.1111/j.1420-9101.2009.01921.x</a>

Kokko H, Jennions MD (2008) Parental investment, sexual selection and sex ratios. J Evol Biol 21:919–948. https://doi.org/10.1111/j.1420-9101.2008.01540.x

Komers PE, Brotherton PN (1997) Female space use is the best predictor of monogamy in mammals. Proc Biol Sci 264:1261–127 0. https://doi.org/10.1098/rspb.1997.0174

Kubodera T, Koyama Y, Mori K (2007) Observations of wild hunting behaviour and bioluminescence of a large deep-sea, eight-ar med squid, *Taningia danae*. Proc Biol Sci 274:1029–1034. https://doi.org/10.1098/rspb.2006.0236

Kvarnemo C (2018) Why do some animals mate with one partner rather than many? A review of causes and consequences of mon ogamy. Biol Rev Camb Philos Soc 93:1795–1812. https://doi.org/10.1111/brv.12421

Kvarnemo C, Ahnesjo I (1996) The dynamics of operational sex ratios and competition for mates. Trends Ecol Evol 11:404–408. https://doi.org/10.1016/0169-5347(96)10056-2

Lode T, Holveck MJ, Lesbarreres D, Pagano A (2004) Sex-biased predation by polecats influences the mating system of frogs. Pro c Biol Sci 271(Suppl 6):S399-401. https://doi.org/10.1098/rsbl.2004.0195

Manning A (1962) A sperm factor affecting the receptivity of drosophila melanogaster females. Nature 194:252–253. <a href="https://doi.org/10.1038/194252a0">https://doi.org/10.1038/194252a0</a>

Markow TA (2002) Perspective: female remating, operational sex ratio, and the arena of sexual selection in drosophila species. Ev olution 56:1725–1734. https://doi.org/10.1111/j.0014-3820.2002.tb00186.x

Matsumura K, Miyatake T, Yasui Y (2021) An empirical test of the bet-hedging polyandry hypothesis: female red flour beetles avo id extinction via multiple mating. Ecol Evol 11:5295–5304. https://doi.org/10.1002/ece3.7418

Murai R, Shiomi M, Yoshida M-a, Tomano S, Iwata Y, Sugai K, Hirohashi N (2021) All the spermatangia on a female were implanted by single-pair copulation in giant squid Architeuthis dux. Deep Sea Res Part I Oceanogr Res Pap 175:103585. <a href="https://doi.org/10.1016/j.dsr.2021.103585">https://doi.org/10.1016/j.dsr.2021.103585</a>

Naud M-J, Hanlon RT, Hall KC, Shaw PW, Havenhand JN (2004) Behavioural and genetic assessment of reproductive success in a spawning aggregation of the Australian giant cuttlefish, Sepia apama. Anim Behav 67:1043–1050. <a href="https://doi.org/10.1016/j.anbehav.2003.10.005">https://doi.org/10.1016/j.anbehav.2003.10.005</a>

Naud MJ, Sauer WH, McKeown NJ, Shaw PW (2016) Multiple mating, paternity and complex fertilisation patterns in the chokka squid loligo reynaudii. PLoS One 11:e0146995. https://doi.org/10.1371/journal.pone.0146995

Nigmatullin CM, Arkhipkin AI, Sabirov RM (1995) Age, growth and reproductive biology of diamond-shaped squid Thysanoteuth is rhombus (*Oegopsida*: Thysanoteuthidae). Mar Ecol Prog Ser 124:73–87

Pitnick S (1993) Operational sex ratios and sperm limitation in populations of *Drosophila* pachea. Behav Ecol Sociobiol 33:383–3 91. https://doi.org/10.1007/BF00170253

Plesnar-Bielak A, Sychta K, Gaczorek TS, Palka JK, Prus MA, Prokop ZM (2020) Does operational sex ratio influence relative str ength of purging selection in males versus females? J Evol Biol 33:80–88. https://doi.org/10.1111/jeb.13547

Reynolds JD (1996) Animal breeding systems. Trends Ecol Evol 11:68-72. https://doi.org/10.1016/0169-5347(96)81045-7

Rosenthal GG, Ryan MJ (2022) Sexual selection and the ascent of women: mate choice research since darwin. Science 375:eabi63 08. https://doi.org/10.1126/science.abi6308

Ruther J, Thal K, Blaul B, Steiner S (2010) Behavioural switch in the sex pheromone response of Nasonia vitripennis females is li nked to receptivity signalling. Anim Behav 80:1035–1040. https://doi.org/10.1016/j.anbehav.2010.09.008

Sato N, Kasugai T, Munehara H (2014) Female pygmy squid cryptically favour small males and fast copulation as observed by re moval of spermatangia. Evol Biol 41:221–228. https://doi.org/10.1007/s11692-013-9261-4

Sato N, Tsuda SI, Nur EAM, Sasanami T, Iwata Y, Kusama S, Inamura O, Yoshida MA, Hirohashi N (2020) Rare polyandry and c ommon monogamy in the firefly squid, Watasenia Scintillans. Sci Rep 10:10962. https://doi.org/10.1038/s41598-020-68006-1

Seidou M, Sugahara M, Uchiyama H, Hiraki K, Hamanaka T, Michinomae M, Yoshihara K, Kito Y (1990) On the three visual pig ments in the retina of the firefly squid, Watasenia scintillans. J Comp Physiol A 166:769–773. https://doi.org/10.1007/BF0018732 1

Stockley P (1997) Sexual conflict resulting from adaptations to sperm competition. Trends Ecol Evol 12:154–159. <a href="https://doi.org/10.1016/s0169-5347(97)01000-8">https://doi.org/10.1016/s0169-5347(97)01000-8</a>

Taylor ML, Price TA, Wedell N (2014) Polyandry in nature: a global analysis. Trends Ecol Evol 29:376–383. <a href="https://doi.org/10.10">https://doi.org/10.10</a> 16/j.tree.2014.04.005

Trivers RL (1972) Parental investment and sexual selection. In: Campbell B (ed) Sexual Selection and the Descent of Man, 1871–1971. Aldine, Chicago, IL, pp 136–179

Uller T, Olsson M (2008) Multiple paternity in reptiles: patterns and processes. Mol Ecol 17:2566–2580. <a href="https://doi.org/10.1111/j\_1365-294X.2008.03772.x">https://doi.org/10.1111/j\_1365-294X.2008.03772.x</a>

Wedell N (2005) Female receptivity in butterflies and moths. J Exp Biol 208:3433-3440. https://doi.org/10.1242/jeb.01774

Weir LK, Grant JW, Hutchings JA (2011) The influence of operational sex ratio on the intensity of competition for mates. Am Nat 177:167–176. <a href="https://doi.org/10.1086/657918">https://doi.org/10.1086/657918</a>

Whiteman EA, Cote IM (2004) Monogamy in marine fishes. Biol Rev Camb Philos Soc 79:351–375. https://doi.org/10.1017/s1464793103006304

Xochipiltecatl D, Baixeras J, Cordero CR (2021) Atypical functioning of female genitalia explains monandry in a butterfly. PeerJ 9:e12499. https://doi.org/10.7717/peerj.12499

Young RL, Ferkin MH, Ockendon-Powell NF, Orr VN, Phelps SM, Pogany A, Richards-Zawacki CL, Summers K, Szekely T, Trai nor BC, Urrutia AO, Zachar G, O'Connell LA, Hofmann HA (2019) Conserved transcriptomic profiles underpin monogamy across vertebrates. Proc Natl Acad Sci U S A 116:1331–1336. https://doi.org/10.1073/pnas.1813775116